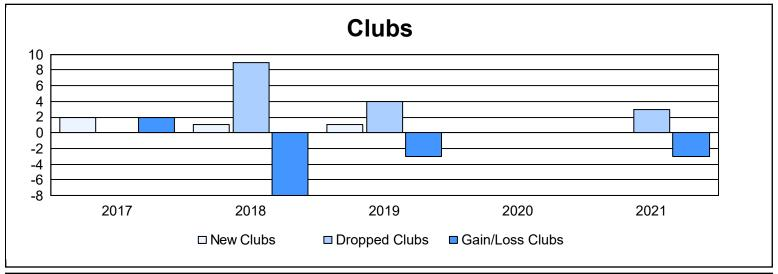
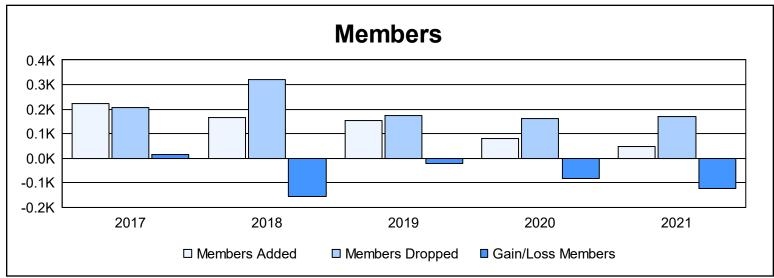
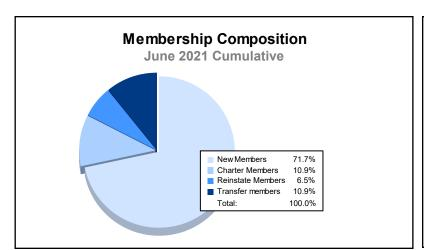
District 31 L

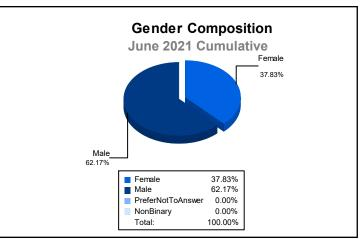
As of June 2021 Cumulative

Year	New Clubs	Dropped Clubs	Gain/ Loss Clubs	New Members	Charter Members	Reinstate Members	Transfer Members	Total Member Added	Total Members Dropped	Gain/ Loss Members
2016-2017	2	0	2	145	67	6	5	223	208	15
2017-2018	1	9	-8	116	28	5	15	164	320	-156
2018-2019	1	4	-3	98	24	14	16	152	174	-22
2019-2020	0	0	0	64	11	3	4	82	163	-81
2020-2021	0	3	-3	33	5	3	5	46	170	-124
Average	1	3	-2	91	27	6	9	133	207	-74









MBR0065 Page 2 of 2 5/10/2022 2:55:37AM